# **Research Article**

# Influence of Meteorological Parameters on Pod Borer Incidence in Pigeonpea (*Cajanus cajan* (L) Millsp.)

## M. Sreekanth\* P. Venkata Rao and M.V. Ramana

Acharya N.G. Ranga Agricultural University, Regional Agricultural Research Station, Lam farm, Guntur-34, Andhra Pradesh

# Abstract

The field experiment conducted to study the impact of weather parameters on the population buildup of gram pod borer, Helicoverpa armigera, spotted pod borer, Maruca vitrata and tobacco caterpillar, Spodoptera litura on pigeonpea (Cajanus cajan (L) Millsp.) at Regional Agricultural Research Station, Lam farm, Guntur during 2017-18 yielded a good amount of information. The peak population of H. armigera and S. litura was observed during 46th (Nov. 12-18) and 45th SMW (Nov. 5-11) with 3.6 and 123.6 moths/trap/week, respectively. The larval population of H. armigera, M. vitrata and S. litura started appearing in 31st, 44th and 31st SMW, respectively. However, peak population was observed during 46<sup>th</sup>, 49<sup>th</sup> and 32<sup>th</sup> SMW with 5.2, 3.2 and 1.6 larvae/plant, respectively. The correlation studies conducted between weather parameters and pest incidence showed that moderately significant correlation was obtained between adults of H. armigera and RH I, RH II and sunshine hours with correlation coefficient (r) being0.476, 0.408 and -0.439. Further, moderately significant correlation was obtained between larval population of H. armigera and RH I with correlation coefficient (r) being 0.311.

Significant correlation was observed between the larval population of *M. vitrata* and rainfall with correlation coefficient (r) being 0.509, whereas the relationship was moderate with RH I, RH II and wind speed with correlation coefficient (r) being 0.392, 0.438 and -0.404, respectively.

**Keywords:** *Helicoverpa. armigera*, *Maruca vitrata*, Pigeonpea, Seasonal incidence, *Spodoptera litura*, Weather parameters

#### \*Correspondence

Author: M. Sreekanth Email: meragana.angrau@gmail.com

# Introduction

Pigeonpea (Cajanus cajan (L) Millsp.)) is a tropical grain legume mainly grown in India and ranks second in area and production and contributes about 90% in the world's pulse production. In India, the crop is cultivated in an area of 4.78 million ha with 4.25 million tonnes and 889 kg ha<sup>-1</sup> of productivity. In Andhra Pradesh, it is cultivated in an area of 2.76 lakh ha with 1.39 lakh tonnes of production and 504 kg ha<sup>-1</sup> of productivity [1]. Though the area under redgram is increasing, the yields have remained stagnant (500-700 kg per ha) for the past 3-4 decades due to the insect pest damage particularly, gram pod borer, Helicoverpa armigera and spotted pod borer, Maruca vitrata [2] and [3]. Both the pests prefer to feed on flowers and fruiting bodies, thereby causing heavy yield loss. The yield loss due to *H. armigera* and *M. vitrata* was up to more than 60 and 84%, respectively [4]. The annual monitory loss due to *H.* armigera and M. vitrata was estimated globally as US \$ 400 million [5] and US \$ 30 million [6], respectively. The typical concealed feeding habit of spotted pod borer, protects the larvae from natural enemies, human interventions and other adverse factors including insecticides [7]. Though, larval and adult population of Spodoptera litura was observed, it will not cause any economic loss to farmers as it feeds mainly on leaves and the plant has the capacity to compensate the vegetative loss. Management of pod borers relies heavily on insecticides, often to the exclusion of other methods of management. However, indiscriminate use of insecticides has resulted in the development of resistance and resurgence. In order to optimize the application of insecticides, studies on monitoring and influence of various weather parameters on the population build up and seasonal incidence of the pest are very much required for planning an effective pest management strategy that will help farmers benefit financially without the risk of long term problems including resurgence. Hence, an attempt was made to monitor the pod borer population along with studies on influence of weather parameters on the population buildup.

# **Materials and Methods**

An experiment was carried out at Regional Agricultural Research Station, Lam farm, Guntur, Andhra Pradesh during 2017-18 with pigeonpea cv. LRG 52 (Amaravathi) sown in 1.5x 0.2 m spacing by following all the package of practices recommended for the crop in this region and season and was kept completely under unprotected conditions.

#### **Chemical Science Review and Letters**

In order to monitor the adult population of *Helicoverpa* and *Spodoptera*, pheromone traps @ 10 ha <sup>-1</sup> were erected 60 cm above the crop canopy. The male moth catches were recorded once in each standard meteorological week (SMW) starting from sowing to pod maturity stage of the crop and expressed as number of months/trap/week. The lures were changed at 30 days interval. Simultaneously, observations on *H. armigera*, *S. litura* and *M. vitrata* larvae were recorded at weekly intervals from 10 randomly selected plants from three locations in the plot. The trend of population build-up of the borers was determined by working out the mean number of larvae/plant. Simultaneously, weather parameters like maximum, minimum and mean temperatures, morning and evening relative humidity, sunshine hours and rainfall collected from meteorological observatory, RARS, Lam were used for correlation studies to know the influence of weather parameters on the population of *M. vitrata*. Further, other insect pests like thrips, blister beetles, bud weevils, pod weevils, pod sucking bugs, blue butterflies, plume moths, pod wasps, mites and bruchid population per plant was also recorded during the crop season.

## **Results and Discussion**

The larval population of *H. armigera* started appearing from  $31^{\text{st}}$  SMW (30 - 5, Aug) and fluctuated population was noticed thereafter and reached its peak level on  $46^{\text{th}}$  SMW (5.2 larvae per plant) and thereafter decreased and nil population was recorded in  $52^{\text{nd}}$  SMW. The adult moth catch of *H. armigera* was started appearing from  $29^{\text{th}}$  SMW to  $7^{\text{th}}$  SMW with peak moth catch during  $46^{\text{th}}$  SMW (3.6 moths / trap / week) (**Table 1** and **Figure 1**). The incidence of *M. vitrata* commenced from  $44^{\text{th}}$  SMW (0.6 larvae per plant) and remained active up  $2^{\text{nd}}$  SMW (Jan. 8-14). The pest reached its peak level (3.2 larvae per plant) at  $49^{\text{th}}$  SMW (Dec. 3-9), which coincides with the peak flowering stage of the crop (Table 1 and **Figure 2**). The larval population of *S. litura* was noticed in the  $31^{\text{st}}$  SMW. Similarly, the peak population of *S. litura* (123.6 moths / trap / week) was observed in  $45^{\text{th}}$  SMW. However, its intensity and economic loss to the plant was negligible (Table 1 and **Figure 3**).

SMW Date Moths/ trap / week (no.) Larvae / plant (no.)								
SMW	Date							
		H. armigera	S. litura	H. armigera	M. vitrata	S. litura		
29	16-22 July, 2017	0.4	19.0	0	0	0		
30	23-29	0	5.2	0	0	0		
31	30-5 Aug	0	1.4	0.4	0	1.2		
32	6-12	0.4	1.4	0	0	1.6		
33	13-19	2.4	19.0	0.6	0	0		
34	20-26	0.4	19.8	2.2	0	0.2		
35	27-2 Sep	1.4	28.6	3.0	0	1.2		
36	3-9	0.4	13.0	0.8	0	1.2		
37	10-16	0	6.8	2.0	0	1.2		
38	17-23	0	2.6	1.0	0	1.2		
39	24-30	0	0.6	0.4	0	0.8		
40	1-7 Oct.	3.0	32.0	0	0	0		
41	8-14	2.0	41.2	0	0	0		
42	15-21	2.6	15.0	1.0	0	1.2		
43	22-28	0.6	5.4	2.2	0	1.2		
44	29-4 Nov	0.2	2.6	2.6	0.6	1.0		
45	5-11	3.4	123.6	3.8	0.8	0.4		
46	12-18	3.6	67.2	5.2	1.2	0		
47	19-25	2.2	10.2	4.2	1.6	0.6		
48	26-2 Dec	0.2	1.4	1.8	2.0	0.4		
49	3-9	1.8	78.0	1.6	3.2	0		
50	10-16	0.4	66.2	1.0	1.4	0		
51	17-23	0.4	10.4	0.6	1.0	0		
52	24-31	0.2	3.4	0.4	0.6	0		
1	1-7 Jan, 2018	0.6	19.4	0	0.6	0		
2	8-14	0	15.8	0	0.2	0		
3	15-21	0.2	11.8	0	0	0		
4	22-28	0.6	8.2	0	0	0		
5	29-4 Feb.	0.4	5.4	0	0	0		
6	5-11	0	6.0	0	0	0		
7	12-18	0.2	2.0	0	0	0		

Table 1 Monitoring of Pod borers in pigeonpea during Kharif, 2017

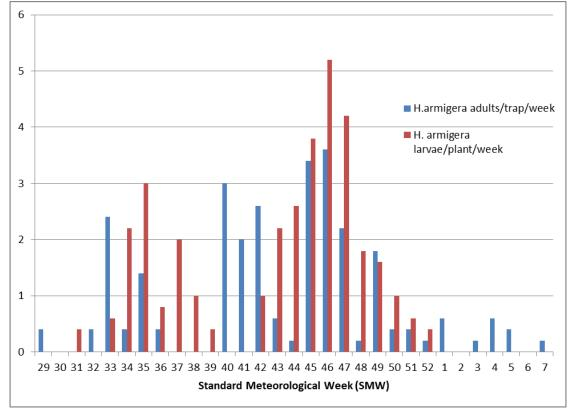


Figure 1 Incidence of Helicoverpa armigera on Pigeonpea during 2017-18

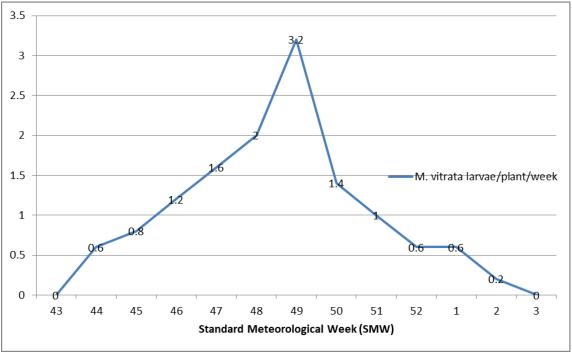


Figure 2 Incidence of Maruca vitrata on Pigeonpea during 2017-18

The results were in conformity with the findings of [8], who observed peak male moth catches of *H. armigera* from 43 to  $45^{\text{th}}$  SMW in pigeonpea at Sriganganagar (Rajasthan). Similarly, with regard to *M. vitrata*, the present finding were in accordance with the findings of [9], who reported that *M. vitrata* larval population gradually increased from third week of November ( $47^{\text{th}}$  SMW) and reached peak level at the  $3^{\text{rd}}$  week of December ( $51^{\text{st}}$  SMW) and remained active up to last week of January. The results obtained were also in concurrence with the reports of [10], who found that incidence of *M. vitrata* on pigeonpea was bimodal where early infestation starts from September reaching its first peak during middle October and second peak during December. The incidence of *M. vitrata* increased with the initiation of flowering, having the highest population at full podding stage of pigeonpea [11].

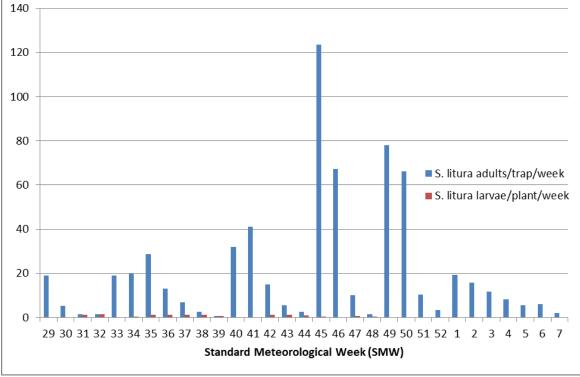


Figure 3 Incidence of Spodoptera litura on Pigeonpea during 2017-18

Correlation and regression studies conducted between weather parameters and pest incidence showed that moderately significant correlation was obtained between adults of *H. armigera* and RH I, RH II and sunshine hours with correlation coefficient (r) being 0.476, 0.408 and -0.439. Moderately significant correlation was obtained between adults of *S. litura* and RH-I and evaporation with correlation coefficient (r) being 0.332 and 0.314, respectively. Further, moderately significant correlation was obtained between larval population of *H. armigera* and RH I with correlation coefficient (r) being 0.311. Similarly, moderately significant correlation was obtained between larval population of *S. litura* with RH I and RH II with correlation coefficient (r) being -0.349 and -0.359, respectively. Significant correlation was observed between the larval population of *M. vitrata* and rainfall with correlation coefficient (r) being 0.509, whereas the relationship was moderate with RH I, RH II and wind speed with correlation coefficient (r) being 0.392, 0.438 and -0.404, respectively (**Table 2**).

Weather parameters	Correlation coefficient (r)							
	Moths of	Moths of	Larvae of	Larvae of	Larvae of			
	H. armigera	S. litura	H. armigera	M. vitrata	S. litura			
Max T (°C)	-0.130	0.002	0.069	0.146	0.254			
Min T (°C)	0.266	0.193	0.233	0.169	0.103			
Mean Temp. (°C)	0.123	0.127	0.181	0.192	0.218			
RH-I (%)	0.476	0.332	0.311	0.392	-0.349			
RH-II (%)	0.408	0.088	0.102	0.438	-0.359			
RF (mm)	0.190	-0.084	0.204	0.509	0.188			
Rainy days	0.244	-0.123	0.083	0.291	-0.078			
Sunshine (hrs)	-0.439	0.087	0.096	-0.130	0.145			
Wind speed (km/hr)	-0.001	-0.099	-0.249	-0.404	0.263			
Evaporation (mm)	0.062	0.314	0.045	-0.276	-0.127			

Table 2 Correlation coefficient between weather parameters and pest incidence during Kharif, 2017

The present findings were in conformity with findings of [12] who reported that maximum, minimum and mean temperatures and relative humidity recorded at morning, evening and mean were found to be highly correlated with that of larval population of *M. testulalis*. However, [3], [13] and [14] reported that highly significant correlation was obtained between *M. vitrata* and minimum temperature and wind speed. Positive correlation (r=0.86) between rainfall and incidence of *M. vitrata* has been reported by [10]. The larval population of *M. vitrata* was significantly influenced by average temperature and relative humidity at Hissar [15]. Population buildup of *M. vitrata* varied remarkably in

#### **Chemical Science Review and Letters**

different parts of the country probably due to differences in agro climatic conditions and crop types [2]. Morning and evening relative humidities showed significant positive correlation and minimum temperature showed significant negative correlation on the larval population of *M. vitrata* in rice fallow blackgram [16].

The data pertaining to other insect pests showed that thrips, blister beetles, bud weevils were more during active flowering stage of the crop i.e., 48<sup>th</sup> and 49<sup>th</sup> SMW. whereas pod weevils and pod sucking bugs were more during pod formation stage i.e., 50<sup>th</sup> SMW. Plume moths and pod wasps were more during pod development stage of the crop (51 and 52 SMW). Mite and bruchid population gradually increases as the crop advances to maturity (**Table 3**).

SMW	Date	No. of	No. of	No. of	No. of	No. of pod	No. of blue	No. of	No. of	No. of	No. of
		thrips/	blister	Bud	pod	sucking	butterflies/	plume	pod	mites/	bru
		flower	beetles/	weevils/	weevils/	bugs/	plant	moths/	wasps/	3	chids
			plant	plant	plant	plant		plant	plant	leaflets	/plant
43	22-28	0	0	0	0	0	0	0	0	0	0
44	29-4 Nov.	1.4	0	0	0	0	0	0	0	0	0
45	5-11	2.6	0.2	0.2	0.4	0.6	0.4	0.2	0	0.2	0
46	12-18	3.0	0.6	1.6	1.0	1.4	1.0	0.6	0.4	0	0
47	19-25	3.2	2.2	2.4	1.4	2.2	1.4	0.8	1.0	0	0
48	26-2 Dec.	4.2	2.4	3.4	2.4	3.2	2.0	1.8	1.4	0.4	0
49	3-9	4.0	2.6	4.6	3.2	4.2	1.6	2.6	2.8	0	0
50	10-16	3.0	1.4	3.0	4.4	4.8	1.4	3.8	3.8	0.2	0
51	17-23	2.6	0.8	2.0	3.0	4.0	1.0	4.8	4.8	0	0
52	24-31	2.0	0.4	1.4	1.6	2.6	0.6	3.6	5.4	0	1.0
1	1-7 Jan.	1.4	0.2	1.0	1.0	1.8	0.4	1.8	3.8	0.2	2.4
	2018										
2	8-14	1.2	0	0.6	0.6	1.2	0.2	1.0	2.6	0.8	3.8
3	15-21	0.6	0	0.2	0.4	0.6	0	0.6	1.4	1.2	4.8
4	22-28	2.6	0	0	0.2	0.2	0	0.2	0.6	1.8	5.8
5	29-4 Feb.	4.0	0	0	0	0	0	0	0.2	2.0	7.0
6	5-11	4.6	0	0	0	0	0	0	0	2.2	8.2

Table 3 Incidence of other insect pests on pigeonpea during Kharif, 2017

## Conclusions

From the present findings it can be inferred that there was only single peak without any multiple peaks or overlapping broods of *H. armigera* and *M. vitrata*. Since, larval population of *H. armigera* and *M. vitrata* was more during 46<sup>th</sup> and 49<sup>th</sup> SMW, respectively which corresponds to first fortnight of November to 1<sup>st</sup> fortnight of December, which in turn coincides with peak flowering stage of the crop, farmers can be alerted to initiate pest management practices in time.

#### Acknowledgments

The authors are highly thankful to Project Co-ordinator, All India Coordinated Research Project (AICRP) on Pigeonpea, IIPR, Kanpur and Associate Director of Research, RARS, Lam, Guntur for providing necessary facilities to carry out the work.

#### References

- [1] Anonymous. 2017. Area, production and yield of tur (arhar) from 1950-51 to 2017-18 along with percentage coverage under irrigation. www.Indianstat.com.
- [2] Akhauri R.K. Management of pod borer complex in pigeonpea Cajanus cajan (L) Millsp through varietal reaction, intercropping and insecticidal application. 1992. Ph.D thesis submitted to R.A.U., Bihar, Pusa. 180
- [3] Arulmozhi K. Bio-ecology of Maruca vitrata (Geyer) and its management. 1990. M.Sc. (Ag) thesis submitted to Tamil Nadu Agricultural University, Coimbatore. 145.
- [4] Vishakantaiah, M. and Jagadeesh Babu, C. S. 1980. Bionomics of the tur webworm, Maruca testulalis (Lepidoptera : Pyralidae). Mysore Journal of Agricultural Sciences. 14: 529-532.
- [5] ICRISAT. 2007. The medium term plan. International Crops research Institute for the Semi Arid Tropics, Patancheru 502 324, Andhra Pradesh. 3: 20
- [6] Saxena, K. B., Chandrasena, G. D. S. N., Hettiarachchi, K., Iqbal, Y. B., Fonseka, H. H. D. and Jayasekara, S.

**Chemical Science Review and Letters** 

J. B. A. 2002. Evaluation of pigeon pea accessions and selected lines for reaction to Maruca. Crop Science. 42: 615-618.

- [7] Sharma, H. C. 1998. Bionomics, host plant resistance and management of legume pod borer, Maruca vitrata a review. Crop Protection. 17: 373-386.
- [8] Srivastava B, Vaish O P. 2000. Studies on relationship between pheromone trap catches, larval population and pod damage by Helicoverpa armigera (Hub.) in pigeonpea. Indian Journal of Pulses Research. 13 4(1): 2-44.
- [9] Sreekanth, M., Ratnam, M., Seshamahalakshmi, M., Koteswara Rao, Y. and Narayana, E. 2015. Population buildup and seasonal abundance of spotted pod borer, Maruca vitrata (Geyer) on pigeonpea (Cajanus cajan (L) Millsp.). Journal of Applied Biology and Biotechnology. 3(4): 43-45.
- [10] Sharma H S and Franzamann B A. 2000. Biology of legume pod borer, M. vitrata (F.) and its damage to pigeonpea and adzuki bean. Insect Science Appl. 20: 99-108.
- [11] Imosanen and Singh, H. K. B. 2005. Incidence of Helicoverpa armigera (Hub.) and Maruca vitrata (Geyer) on pigeonpea under Medzephema conditions of Nagaland. Journal of Applied Zoological Research. 16: 85-86.
- [12] Kumar, S., Singh, B. and Singh, P. P. 2003. Population build-up and seasonal abundance of borer species on pigeonpea (Cajanus cajan). Indian Journal of Entomology. 65 (3): 379-381.
- [13] Lakshmi, P. S. R. 2001. Seasonal incidence and management of spotted pod borer, Maruca vitrata (Geyer) on blackgram. M.Sc (Ag) Thesis submitted to Acharya N.G. Ranga Agricultural University, Rajendranagar, Hyderabad.
- [14] Sivaramakrishna, J., Rajasekhar, P. and Ramachandra, Rao. G. 2004. Influence of weather parameters on the occurrence of major lepidopteran pests on blackgram. The Andhra Agricultural Journal. 51(1&2): 86-89.
- [15] Naresh, J. S. and Singh, J. 1984. Population dynamics and damage caused by insect pests in flowering pigeonpea (Cajanus cajan (L) Millsp). Indian Journal of Entomology. 46 (4): 412-420.
- [16] Rao, G. D., Nagesh, M., Chalam, M. S. V. and Rao, V. S. 2013. Seasonal incidence of spotted pod borer, Maruca vitrata (Geyer) in rice fallow blackgram. The Andhra Agricultural Journal. 60 (4): 856-861.

© 2021, by the Authors. The articles published from this journal are distributed	Publication History		
to the public under "Creative Commons Attribution License" (http://creative	Received	20.11.2020	
commons.org/licenses/by/3.0/). Therefore, upon proper citation of the original		17.10.2021	
work, all the articles can be used without any restriction or can be distributed in	Accepted	17.10.2021	
any medium in any form.	Online	17.10.2021	